Final Budget

CCSD 46 Board of Education Meeting September 20, 2023



Mission

Empowering Learners

Creating Equity

Cultivating Community



Strategic Plan Goals and Board Policy

- Review, expand, and clarify financial practices to increase transparency and communication, with a focus on aligning financial decision making to district goals
- Maintain an operating fund balance of at least 25 30% (Board Policy 4:20)



Timetable

•	Discuss Preliminary Budget	17 May 2023
	Review Tentative Budget	7 June 2023

Public Display of Tentative Budget

Minimum of 30 days
 Aug 17 - Sept 20 2023

 Review/Adopt FY 2024 Final Budget Public Hearing

Public Hearing
 File the Adopted FY 2024 Final Budget 30 September 2023




A budget is more than just a series of numbers on a page; it is an embodiment of our values.

- Barack Obama



Significant Updates since Tentative Budget

- FY 24 Evidence Based Funding tier funding
- Updated salary and benefits of summer hires





Current Situation

- Budget deficits are symptoms of our structural deficit, not the cause
- Operating expenditures plus necessary capital work are outpacing revenues
- The district is a Tier 1 for evidence based funding, 65% of adequacy and an adequacy gap of \$17 million (IL Report Card 2021)





Current Situation

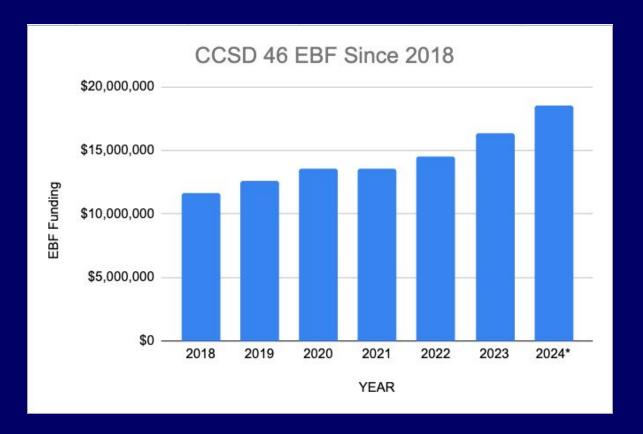
- The district will need to wait many years relying on EBF tier increases
- The district is only able to levy property tax increases, limited to PTELL and CPI





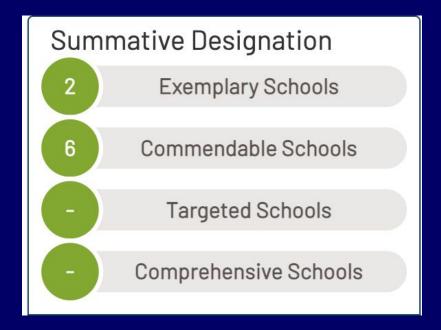
State Funding

YEAR	EBF Funding
2018	\$11,615,307
2019	\$12,590,208
2020	\$13,534,030
2021	\$13,534,030
2022	\$14,497,868
2023	\$16,332,840
2024*	\$18,497,634





Excellent Schools





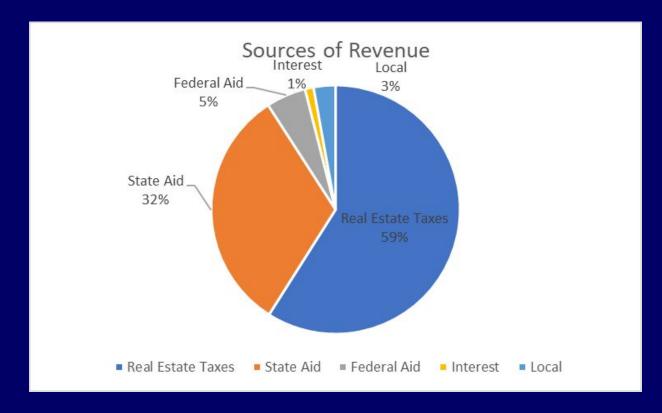
FY 2023-2024 Tentative Budget – All Funds

Funds	Revenue	Expenditures
10 - Educational	\$ 49,535,952.20	\$ 51,664,412.29
20 - Operations & Maintenance	\$ 4,465,598.10	\$ 4,480,069.23
30 - Debt Service	\$ 7,893,788.43	\$ 8,296,972.00
40 - Transportation	\$ 3,938,494.88	\$ 4,283,173.14
50 - SS/Imrf	\$ 1,385,628.75	\$ 1,717,236.36
60 - Capital Projects	\$ 60,000.00	\$ 2,000,000.00
70 - Working Cash	\$ 88,445.07	\$ -
80 - Tort	\$ 219,346.09	\$ 236,305.00
Total	\$67,587,253.52	\$72,678,168.02



Sources of Revenues

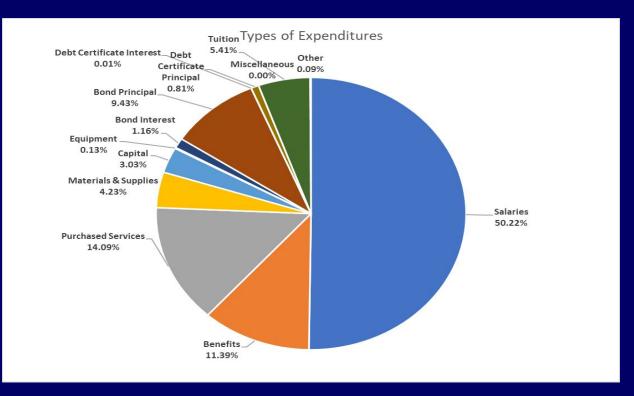
Real Estate Taxes	58.99%
State Aid	31.88%
Federal Aid	5.17%
Interest	1.11%
Local	2.84%





Types of Expenditures

Salaries	50.22%
Benefits	11.39%
Purchased Services	14.09%
Materials & Supplies	4.23%
Capital	3.03%
Equipment	0.13%
Bond Interest	1.16%
Bond Principal	9.43%
Debt Certificate Interest	0.01%
Debt Certificate Principal	0.81%
Miscellaneous	0.00%
Tuition	5.41%
Other	0.09%





Capital Investments in FY 2023-2024

Prairieview Roof \$869,000

Woodview Roof
 \$1,896,743

Building Automation Systems \$2,189,507

All were completed on budget over the summer



Additional Investments in FY 2023-2024

TION OCICIOS CUITICAJAITI (COCATOCO WOOZ, OC		New Science Curriculum Resources*	\$502,604
--	--	-----------------------------------	-----------

- Replacement Chromebooks \$450,000
- New Security Cameras at Park Campus \$150,000
- Cabling and Access Points (district-wide)**
 \$300,000
- New Dishwasher at GMS \$40,000

^{**} Net investment, includes 50% reimbursement from USAC (E-Rate)



^{*} Payment from FY 22-23: \$111,526

Next Steps...

- Board approval of the FY 2023-24 Budget
- File with Lake County, Regional Office of Education and ISBE
- Prepare 5 Year Projections for the Finance Committee (November 8, 2023)



Final Budget

CCSD 46 Board of Education Meeting September 20, 2023

